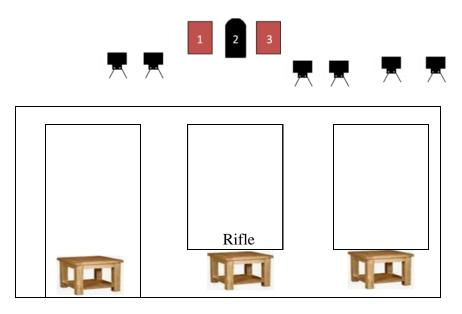
Stage 1



Rifle-10, Pistol-10, Shotgun-6+

Shotgun staged on any table, Rifle staged on center table, pistols holstered. Shooter starts behind table of choice, money bag held in both hands at eye level.

Starting line: "Sometimes the truth is hard to come by" ATB,

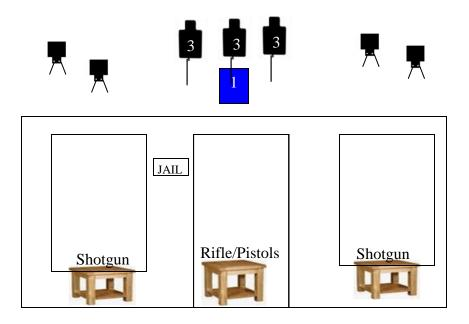
•**Rifle** – alternate on the outside targets for 4 rounds, then progressive sweep from either end (e.g. 1-3-1-3-1-2-2-3-3-3).

•Pistols – Repeat the Rifle instructions with the pistols.

•Shotgun – engage 6 knockdowns until down, (makeups from where first engaged.

(Note: all three shooting positions must be used.) Order: Shooter's choice – rifle not last—shotgun may be split

Stage 2



Pistol -10, **Rifle** -10, **Shotgun** 4+

- **Staging:** Pistols holstered, shotgun staged on left or right table, rifle staged on center table
- **Starting Position**: Standing at table of choice, hands on pistols or holding long gun flat on table with both hands

Starting Line: "Just look at yourself, you overdressed windbag!"

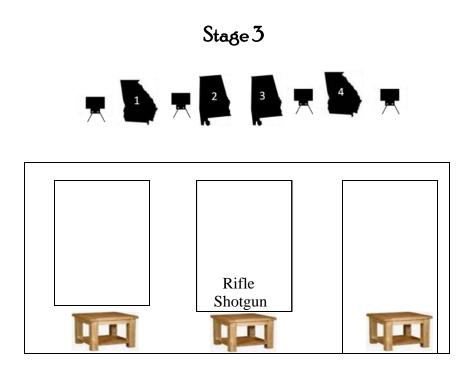
ATB:

Pistols - triple tap the hostage targets in any order then one on the rectangle

Rifle - Repeat Pistol instructions

Shotgun- knockdown the poppers in any order, two from the left table and two from the right table (makeups from where first engaged

Order: Shooter's Choice, Rifle not last



Pistol -10, **Rifle** -10, **Shotgun** -4+

Staging: Rifle and Shotgun staged on center table, Pistols holstered.

Starting Position: Standing behind center table —weapon(s) of choice held in both hands.

Starting Line: "It looks a long ways off to me "

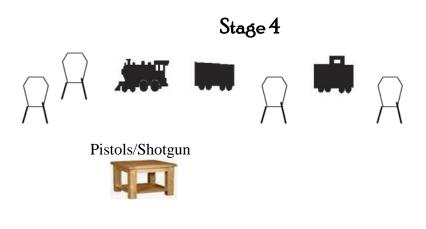
ATB

- **Rifle** Engage four state targets in a Hoot Sweep (1-2-2-3-3-2-2-3-3-4) from either end.
- **Pistols** Engage four state targets in a Hoot Sweep (1-2-2-3-3-2-2-3-4) from either end.

Shotgun - knock down the four poppers in any order

Order: Shooter's Choice-Rifle Not last

[Stand & Deliver stage]





Pistol-10, Rifle-10, Shotgun-4+

Staging: Shotgun staged on the table, pistols holstered, Rifle in hands.

Starting Position: Shooter starts with rifle in hands, foot touching starting stone

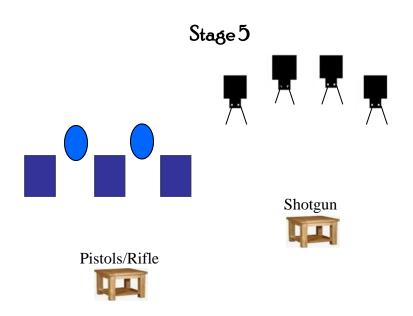
Starting Line: "Did you ever see a snake travel in a straight line? "

ATB:

Rifle - Alternate on the engine and coal car for 8 rounds, then put two on the caboose. Stage rifle on table **Pistols**– Repeat Rifle instructions

Shotgun - engage the four poppers in any order until down

Order: Rifle, then Shooter's Choice on Shotgun and Pistols



Pistol - 10, Rifle - 10, Shotgun - 4 +

Staging: Pistols holstered, rifle staged on left table, and shotgun staged on right table

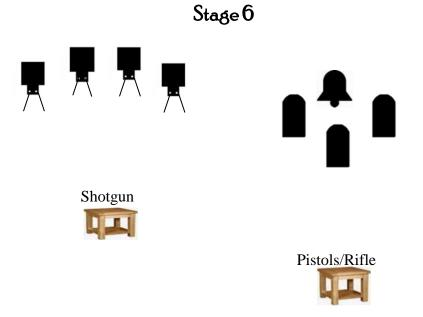
Starting Position: Shooter begins standing behind left table, hands on hips.

Starting Line: "Is it civilized to shoot a man in the back in Rhode Island?"

ATB:

- **Rifle** Sweep the five targets from either end then repeat from either end
- **Pistols** Repeat the rifle instructions with the pistols.
- Shotgun engage the four targets in any order until down

Order: Pistols-Rifle-Shotgun or Rifle-Pistols-Shotgun



Pistol - 10, Rifle - 10, Shotgun - 4 +

Staging: Pistols holstered, rifle staged on right table, shotgun staged on left table

Starting Position: Shooter begins in default position behind right table.

Starting Line: "You won't get me, Damon "

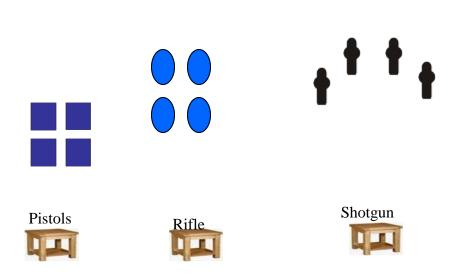
ATB:

Rifle - Progressive Sweep– starting on either vertical target, 1 on the first target, 2 on the other vertical target, then complete the sweep on the horizontal targets.

Pistols - repeat rifle instructions

Shotgun - engage the four shotgun targets in any order until down

Order: Rifle-Pistol-Shotgun or Pistols-Rifle-Shotgun



Stage 7

Pistol -10, **Rifle** -10, **Shotgun** -4+

Staging: Pistols holstered, rifle staged on center table, shotgun staged on right table

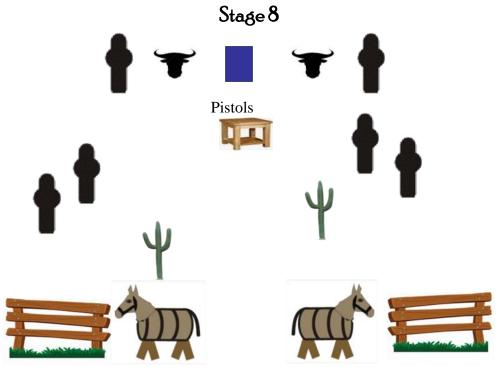
Starting Position: Standing behind table of choice, hands at low surrender (at shoulder height)

Starting Line: "You just take off your shoes and fight like a man!"

ATB

Pistols - 10 rounds on 4 targets, at least two on eachRifle - repeat Pistol instructions on rifle targetsShotgun - engage the four knockdowns in any order until down

Order: Shooter's Choice



Rifle/Shotgun

Rifle/Shotgun

Pistol -10, **Rifle**-10, **Shotgun** -6+

Staging: Pistols holstered, shotgun staged on horse, rifle in hand, at the ready

Starting Position: Standing by horse-Rifle held at the ready

Starting Line: "They were pagans, Mr. Faver."

ATB: .

Rifle – Double-tap Nevada Sweep from either end. Make rifle safe on horse.

Shotgun - 2 poppers on left after passing left cactus, 2 poppers on right after passing right cactus, last two by the time you get to the table. Make shotgun safe on table. [Be aware of the 170]

Pistols - Repeat Rifle Instructions

Order: Rifle-Shotgun-Pistols